

BRAND GUIDELINES

Prepared by:




Table of Contents

Architecture and Spacing	1
Logo Signatures and Alternatives	3
Incorrect Usage	5
Colors	7
Typography	8

PEAC BRAND GUIDELINES


Architecture and Spacing



Clear spacing must always be taken into consideration when placing the logo. External elements must not overlap with the spaces specified.

Variant Badge

PEAC BRAND GUIDELINES



Badges are used as alternatives to the full logo when spacing and readability becomes an issue. Versatility of usage is in line with the same application of the full logo.

(Standard logo signature uses apply, Standard incorrect usage apply, color usage apply)

Logo Signature and Alternatives

PEAC BRAND GUIDELINES





Primary Logo


Reverse Alternate



Single Color Variants / Alternates

(To be used sparsly, when color is limited/unavailable)

Badge Signature and Alternatives



Single Color Variants / Alternates

(To be used sparsly, when color is limited/unavailable)

Incorrect Usage

PEAC BRAND GUIDELINES



Do not change any color of the logo's elements unless stated otherwise in its variants.



Do not rotate the logo in any way.



Do not change the position, add or remove elements unless stated otherwise in its variants.



Do not change the typefaces and weights in any way.





Do not skew, stretch, or distort the logo in any way shape or form. Especially compromising the height and width to accomodate the logo in certain spaces.



Do not put the logo in complicated backgrounds and conflicting colors. (Please refer to variations in color)

Incorrect Usage

PEAC BRAND GUIDELINES

PEAC

Do not change any color of the logo's elements unless stated otherwise in its variants.



Do not rotate the logo in any way.



Do not change the position, add or remove elements unless stated otherwise in its variants.



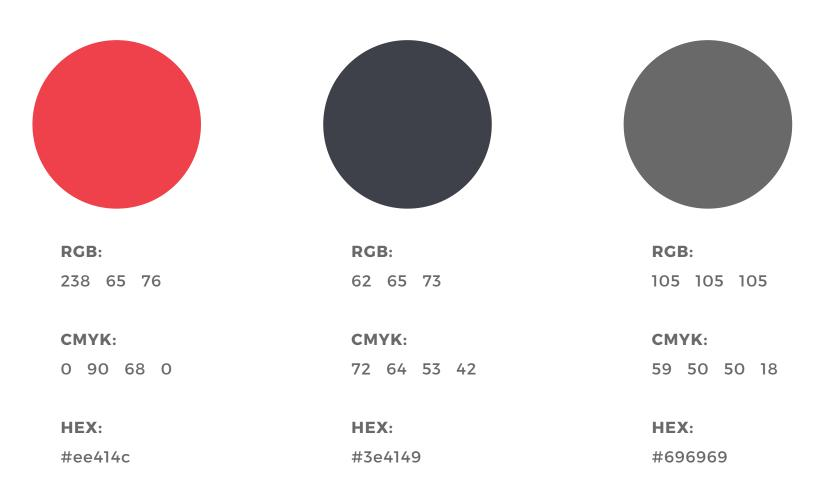
Do not change the typefaces and weights in any way.



Do not skew, stretch, or distort the logo in any way shape or form. Especially compromising the height and width to accomodate the logo in certain spaces.



Do not put the logo in complicated backgrounds and conflicting colors. (Please refer to variations in color) Colors



Typography

MONTSERRAT

EXO

1 2 3 4 5 6 7 8 9 0 ! @ # \$ % ^ & * () _ + [] \ { } | ; ' : " , . / < > ? Q W E R T Y U I O P A S D F G H J K L Z X C V B N M q w e r t y u i o p a s d f g h j k l z x c v b n m

1 2 3 4 5 6 7 8 9 0 ! @ # \$ % ^ & * () _ + [] \ { } | ; ' : " , . / < > ? Q W E R T Y U I O P A S D F G H J K L Z X C V B N M q w e r t y u i o p a s d f g h j k l z x c v b n m

1234567890 ! @ # \$ % ^ & * () _ + (] \ { } | ; ' : ", . / < > ? Q W E R T Y U I O P A S D F G H J K L Z X C V B N M q w e r t y u i o p a s d f g h j k l z x c v b n m

1234567890 ! @ # \$ % ^ & * () _ + [] \ { } | ; ' : ", . / < > ? Q W E R T Y U I O P A S D F G H J K L Z X C V B N M q w e r t y u i o p a s d f g h j k l z x c v b n m

